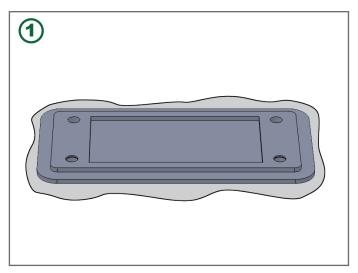
## **EC Counter 5**

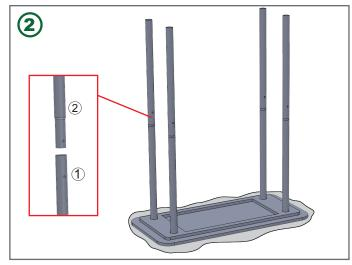
## ACCESSORIES



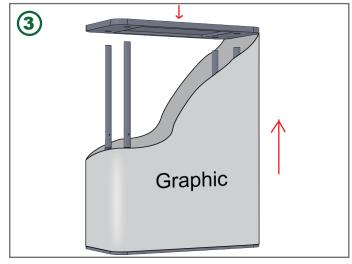
## HOW TO INSTALL



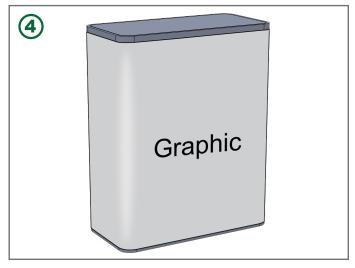
Put the base inside the graphic



Connect the Pipe #1 and #2, inserting them into the slots in base



Put the table top on it, and pull on the graphic.



Completed